
## Business model, businesses & strategy

July 2023



## **Important notice**

This presentation is being made only to, and is only directed at, persons to whom such presentation may lawfully be communicated ('relevant persons'). Any person who is not a relevant person should not act or rely on this presentation or any of its contents.

This presentation does not constitute an offering of securities or otherwise constitute an invitation or inducement to any person to underwrite, subscribe for or otherwise acquire securities in any company within the Borregaard Group. The release, publication or distribution of this presentation in certain jurisdictions may be restricted by law, and therefore persons in such jurisdictions into which this presentation is released, published or distributed should inform themselves about, and observe, such restrictions.

This presentation includes and is based, inter alia, on forward-looking information and contains statements regarding the future in connection with the Borregaard Group's growth initiatives, profit figures, outlook, strategies and objectives. All forward-looking information and statements in this presentation are based on current expectations, estimates and projections about global economic conditions, the economic conditions of the regions and industries that are major markets for the Borregaard Group and its lines of business. These expectations, estimates and projections are generally identifiable by statements containing words such as "expects", "believes", "estimates" or similar expressions.

Important factors may lead to actual profits, results and developments deviating substantially from what has been expressed or implied in such statements. Although Borregaard believes that its expectations and the presentation are based upon reasonable assumptions, it can give no assurance that those expectations will be achieved or that the actual results will be as set out in the presentation.

Borregaard is making no representation or warranty, expressed or implied, as to the accuracy, reliability or completeness of the presentation, and neither Borregaard nor any of its directors, officers or employees will have any liability to you or any other persons resulting from your use.

Information contained herein will not be updated. The slides should also be read and considered in connection with the information given orally during the presentation.

This presentation is subject to Norwegian law, and any dispute arising in respect of this presentation is subject to the exclusive jurisdiction of Norwegian courts.

## Contents

<ul> <li>Borregaard's business model and strategy</li> </ul>	4	
<ul> <li>Sustainability and innovation</li> </ul>	12	
<ul> <li>BioSolutions – Biopolymers and Biovanillin</li> </ul>	17	
<ul> <li>BioMaterials – Speciality cellulose and Cellulose fibrils</li> </ul>	34	
<ul> <li>Fine chemical intermediates and Bioethanol</li> </ul>	47	

49

- Fine chemical intermediates and Bioethanol
- Financials






## Borregaard is a global leader in biochemicals

**BIOPOLYMERS** 

High value added through full raw material utilisation Borregaard's biochemicals are sustainable and environmentally friendly substitutes for petrochemicals



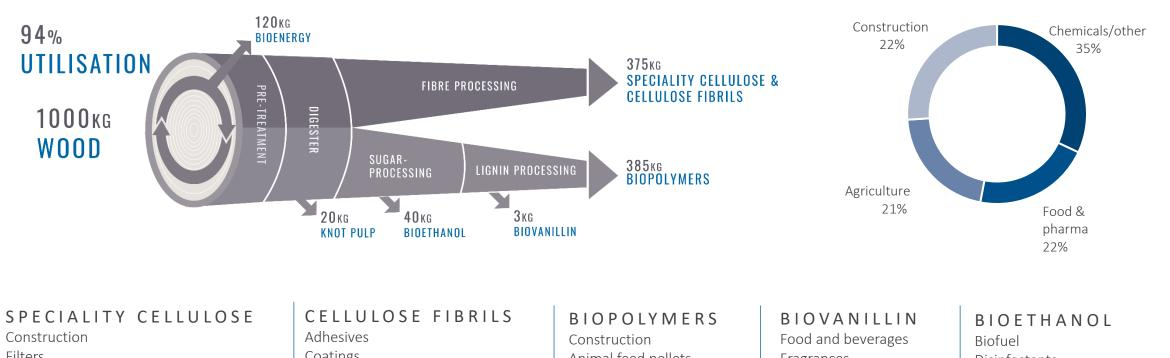
## SPECIALITY CELLULOSE & CELLULOSE FIBRILS ▲ 45% FIBRES



## Business model & strategy Operates one of the world's most advanced biorefineries

Integration models: Own integrated Partner integrated Independent

End markets 2022



#### Integrated production system serving diverse markets

Construction Filters Inks and coatings Casings Food/pharma/personal care Textiles Adhesives Coatings Agriculture Personal care Home care Construction Construction Animal feed pellets Batteries Briquetting Crop protection Plant nutrition Food and beverage Fragrances Personal care and cosmetics Pharmaceuticals Agrochemicals

#### **BIOETHANOL** Biofuel Disinfectants Pharmaceutical industry Home and personal care products Paints and coatings Car care

Borregaard

## Business model & strategy Global niche player with a market driven organisation



#### BioSolutions (58%<sup>1</sup>)

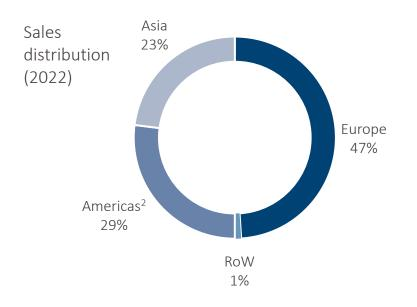
Largest supplier, technology leader in lignin-based biopolymers with global markets, only producer of wood-based vanillin

BioMaterials	
(33% <sup>1</sup> )	

Leading global speciality cellulose supplier, pioneer in cellulose fibrils

## Fine Chemicals (9%<sup>1</sup>)

Leading producer of fine chemical intermediates for contrast agents, significant producer of 2<sup>nd</sup> generation bioethanol



#### Market driven organisation

- ~115 FTEs strong sales/technical service organisation
- Dedicated sales force for each business unit
- ~90% of sales handled through own organisation

6



## Business model & strategy The specialisation strategy

#### The Borregaard specialisation strategy

#### Specialisation in global niches

- Markets with high barriers to entry
- Leading market positions through application knowledge and proximity to markets
- Diversified market strategy and global market positions secure maximum flexibility

## Strong innovation efforts and continuous improvement

- Business driven innovation model that involves the entire organisation
- Continuous productivity improvement through more efficient organisation, competence development and smart use of technology

- Competence as the main
   competitive advantage
- Competence differentiates Borregaard from the competitors
- Combination of competences in sales & marketing, R&D and production
- Leverage expert knowledge to grow organically and through acquisitions

**Culture** – market-oriented, innovative and change-oriented

**Sustainability** – *key decision criterion to innovation and new initiatives* 



The Borregaard Way – long term perspective, integrity and sustainability



## Business model & strategy Key strategic considerations

Increasing momentum for bio-based products

#### Consumer and investor attention drives demand for greener solutions

- EU Green Deal and Taxonomy
- Science Based Targets initiative's Business Ambition for 1.5°C campaign
- Environmental investments strengthen competitive edge

#### Specialisation and value growth will take priority

Significant potential for upgrade of product portfolios in *BioSolutions* and *Speciality Cellulose* 

*Cellulose fibrils* represent a captive use of speciality cellulose with high value added Explore expansion and debottlenecking opportunities at Sarpsborg biorefinery

Further development of the Sarpsborg biorefinery is a low-risk investment and raises barriers to entry

#### Considerable potential for further specialisation and value growth

- Portfolio of 800 products with multiple applications in many markets
- The Borregaard specialisation journey is a continuous process towards full specialisation

Unique combination of high-value raw material base, biorefinery assets and expert knowledge



## Business model & strategy Strategic priorities

### Increased specialisation and value growth

- Specialisation through innovation and market development
- Leverage high-value lignin raw material base in biopolymers and biovanillin
- Enhance product mix in speciality cellulose
- Development of the cellulose fibrils business
- Targeted investments to support increased specialisation, capacity needs and new initiatives

### Sustainability as a value driver

- Exploit full market potential of biochemicals product portfolio
- Delivery of environmental targets strengthens competitive edge
- Sustainability a key decision criterion in relation to innovation and new initiatives





## Business model & strategy Borregaard actively seeking to invest in biobased start-ups

## Selection criteria

- Conversion of biobased raw materials to chemicals/materials
- Strong ESG/sustainability profile
- Specialisation potential
- Synergies with Borregaard's existing business/competence
- Significant revenue potential (10-100 mEUR)
- Time to market < 5 years



## Business model & strategy Investment in Alginor – a «blue» biorefinery concept

## Alginor

- Marine biotech company in development phase based in Haugesund, Norway
- Core technology: Sustainable harvesting and biorefining of kelp
- High-value ingredients to global markets for pharmaceutical and nutraceutical applications

### Borregaard's engagement in Alginor

- 124 mNOK invested in April
- Will facilitate investments to shorten time-to-market for commercial volumes of the key product; alginate
- 35% ownership fully diluted
- Total investment ≈268 mNOK





## Sustainability – integral part of market offering

#### RAW MATERIALS



Natural, renewable, sustainable raw materials

#### Sustainable and certified wood

- Documentation
- PEFC<sup>1)</sup> and FSC<sup>1)</sup> standards
- Lignin raw materials from certified or controlled forests
- Non-GMO raw material

PROCESSES



*Efficient and sustainable production and value chain* 

#### Reduced emissions improve LCA<sup>2)</sup>

- Target based CO<sub>2</sub> reductions
  - Energy conservations
  - New/green energy sources
- Reduced emissions to water and air
- "Greener" logistical solutions

PRODUCTS



Sustainable biochemicals

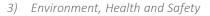
#### Products add sustainability value to customers

- Climate: LCA<sup>2)</sup> shows favourable GHG footprint
- Biobased: Natural raw materials preferred
- EHS<sup>3</sup>: Non-toxic, harmless products

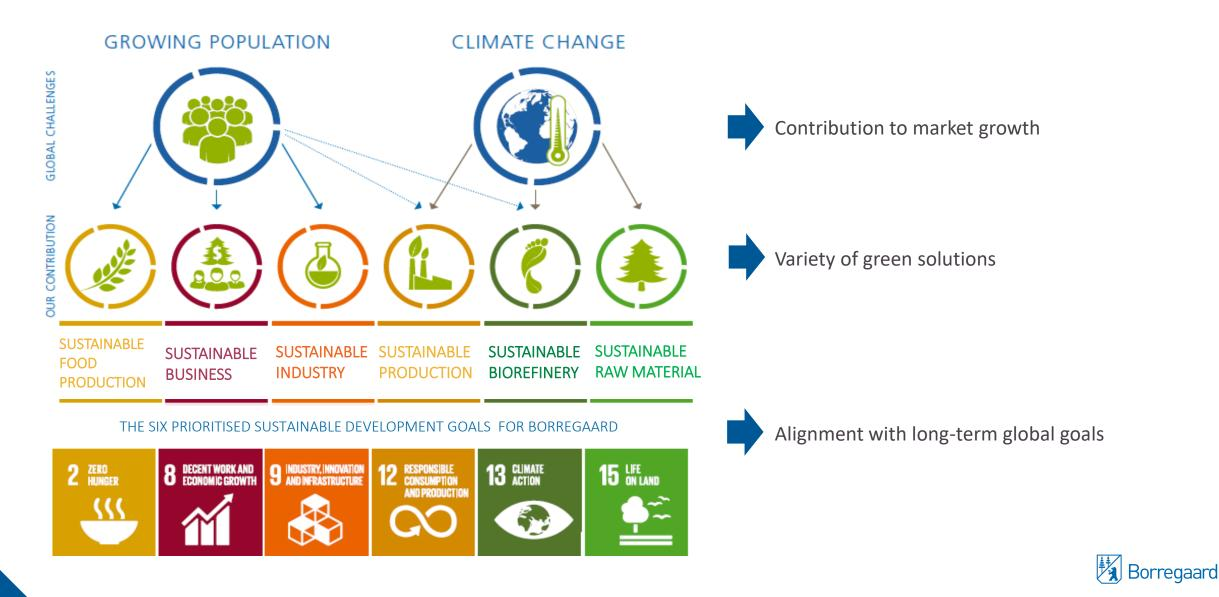
1) PEFC: Programme for the Endorsement of Forest Certification, FSC: Forest Stewardship Council

2) Life Cycle Analysis

12



## Sustainability Alignment with UN's Sustainable Development Goals



# Sustainability Climate change and the environment – targets and ratings





As a **double A List** company, we are leaders in corporate transparency and action on climate change and deforestation.

## Science Based Targets for GHG emissions approved by SBTi

- Targeted reductions in GHG emissions (scope 1 and 2):
  - 42% absolute reduction by 2030 (base year = 2020)
  - Net-zero target, 90% absolute reduction by 2050
- Targets in line with 1.5°C goal in Paris Agreement and Norwegian Climate Law

### Highlighted as a global leader in corporate climate action by CDP

- Borregaard among top 20 out of 15,000 reporting companies
  - A score within Climate Change (5 years in a row) and Forests
  - A- score within Water security

## Gold status in EcoVadis Supply Chain

• Top 5% of 100,000+ reporting companies





## Innovation Research & development

- ~15% of Borregaard's revenues come from new products<sup>1)</sup>
- Innovation Management Teams
- ~90 employees in R&D of which 72 at the research centre in Sarpsborg 29 have a PhD
- R&D and innovation spending 2.8% of revenues in 2022<sup>2)</sup>
- IP strategies for each BU and major innovation projects



Cellulose Fibrils: Exilva microfibrillar cellulose

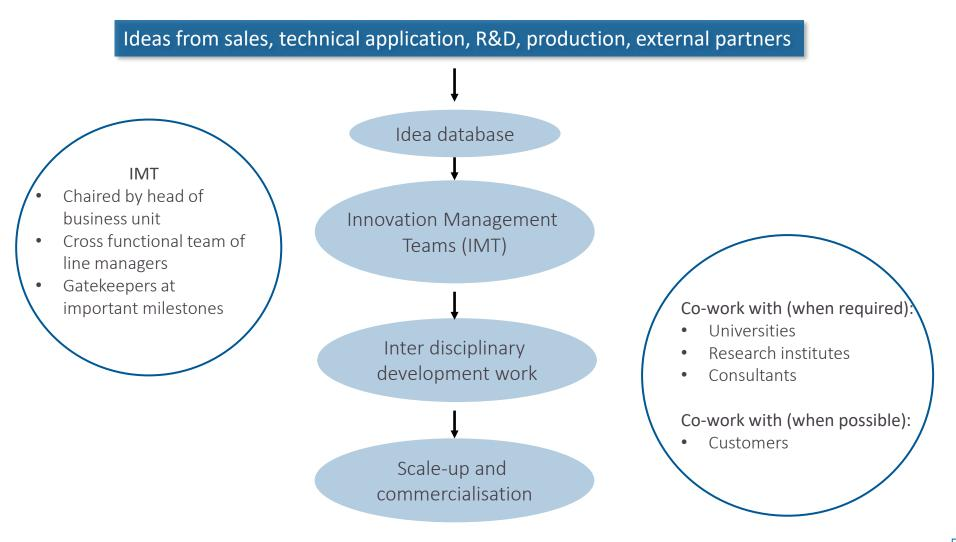


Continuous specialisation and improved products

Sales of new products and applications introduced during the previous five years (2022).
 Includes R&D centres, operation of BALI/Exilva pilots and market/application innovations



## Innovation Business driven innovation model





## **BioSolutions**

#### Market position

- Largest supplier of lignin
- Only supplier of wood based vanillin
- Unique technical and application expertise

#### Production

• Norway, USA, Germany, Czech Republic, UK

#### Applications

- Concrete admixtures
- Gypsum board
- Ceramics
- Animal feed
- Crop protection
- Plant nutrition
- Oilfield chemicals
- Batteries
- Flavours & fragrances
- Personal care and pharmaceuticals

#### Key attractions

- A sustainable and broad product portfolio
- Large and diverse customer base
- High barriers to entry



## BioSolutions Biopolymers: Lignin – a sustainable and flexible raw material

Product performance depends on the pulping process and the raw material

#### Sulphite pulping process

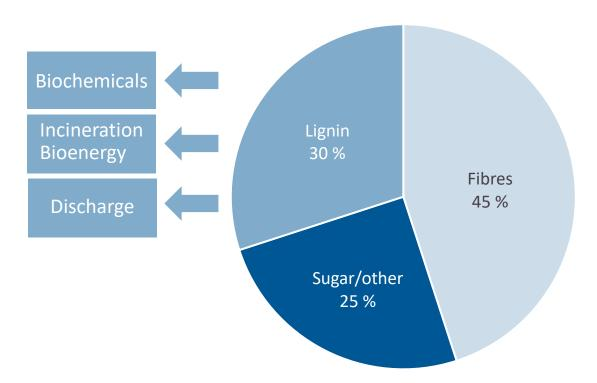
- Versatile lignin used in a variety of products/applications
- Quality depends on the chemicals base
- Water soluble
- Limited number of sulphite mills

#### Softwood (pine/spruce) vs hardwood and straw

• Softwood lignin has superior modification potential

#### Kraft (sulfate) pulping process

- Lignin is normally incinerated to recover energy and chemicals
- Not in water soluble form from the pulp mill
- Pulp producers are exploring potential for industrial use of kraft lignin

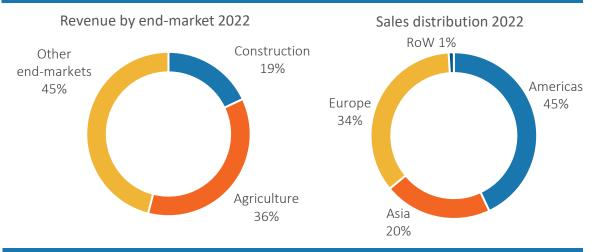




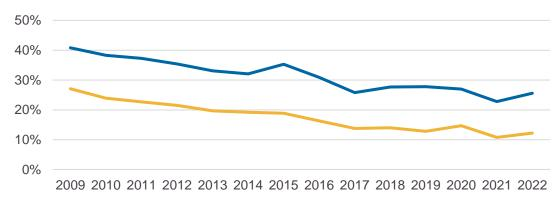
## BioSolutions Diversification: 600 products to 2,800 customers

BioSolutions properties and applications				
Binding agent	<ul> <li>Ceramics</li> <li>Dust solutions</li> <li>Feed</li> <li>Granulated limestone</li> </ul>			
Dispersing agent/ rheology control	<ul> <li>Carbon black and pigments</li> <li>Concrete admixtures</li> <li>Dyestuffs</li> <li>Metals and minerals</li> <li>Micronutrients</li> <li>Pesticides and biological pest control</li> </ul>			
Crystal growth control	<ul><li>Batteries</li><li>Oilfield chemicals</li><li>Water treatment</li></ul>			
Flavours and fragrances	<ul><li>Food</li><li>Fragrances</li><li>Personal care</li></ul>			
Chemical building blocks	<ul><li>Agrochemicals</li><li>Pharmaceuticals</li><li>Resins</li></ul>			
Additional properties	<ul> <li>Antioxidant</li> <li>Anti-microbial</li> <li>Biostimulant</li> <li>Complexing agent</li> <li>Corrosion inhibitor</li> <li>Emulsion stabiliser</li> <li>Soil conditioner</li> <li>UV protection</li> </ul>			

Revenues by end-market and region



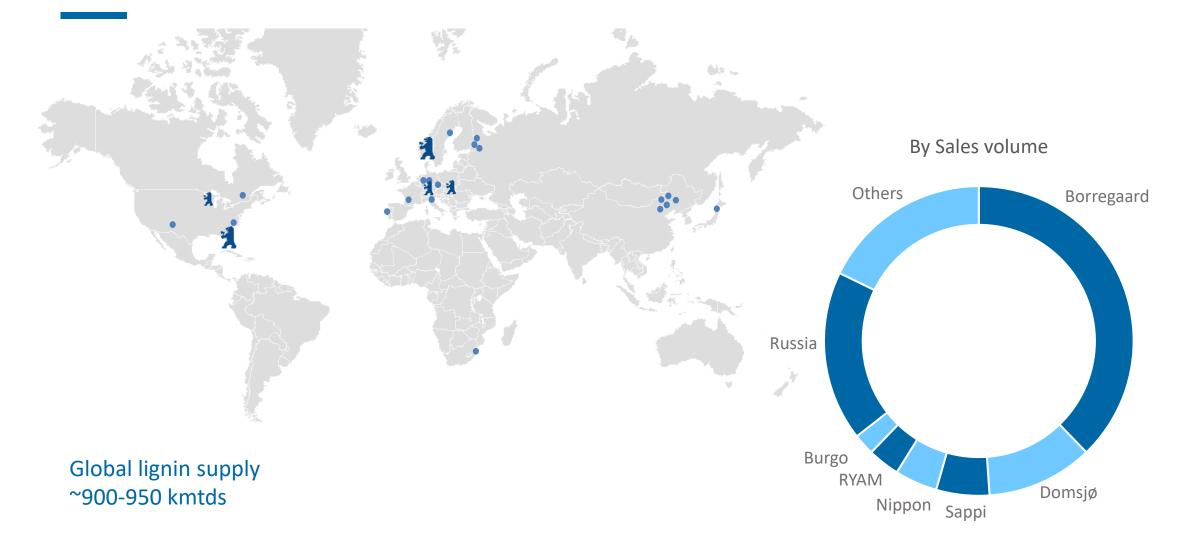
Top 10 and top 3 customers in % of revenues



— Top 3 — Top 10

Borregaard

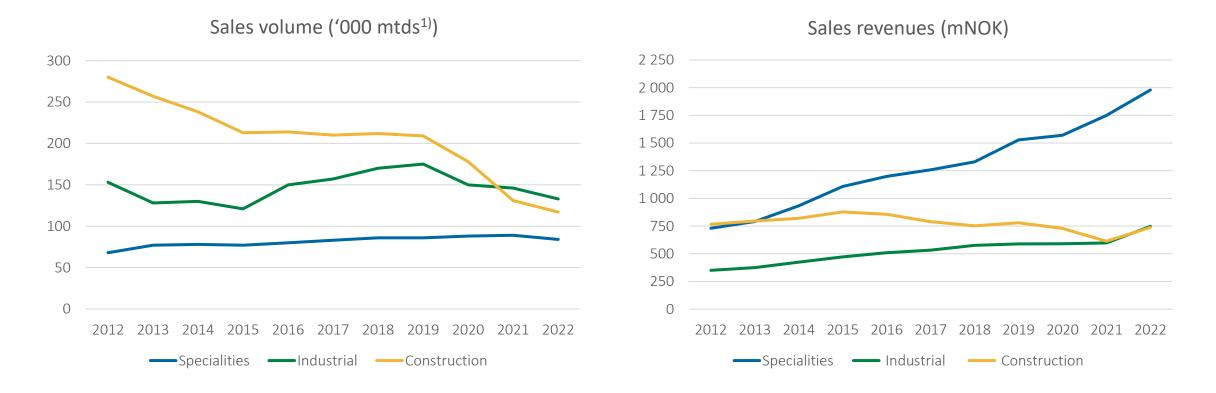
## BioSolutions Current global lignin supply



20



## BioSolutions Significant specialisation and value growth over time



- Gross sales doubled in Industrial and nearly trebled in Specialities from 2012
- Reduced exposure to low-value applications, less cyclicality
- New supply situation in 2020 focus on value and portfolio optimisation

21

## BioSolutions Biopolymers in agriculture

Plant nutrition			Crop protection		Seed coating	Feed	
Micronutrients	Soil conditioner	Biostimulants	Granulated limestone	Pesticides	Biological pest control	Encrusted and pelleted seeds	Animal feed
<ul> <li>Complexing agent</li> <li>Ready-to-use micronutrients</li> </ul>	<ul> <li>Organic carbon source</li> </ul>	<ul> <li>Nutrient use efficiency</li> <li>Resistance to abiotic stress</li> </ul>	<ul><li>Binder</li><li>Dedusting agent</li></ul>	<ul><li>Dispersant</li><li>Binder</li></ul>	<ul><li>Dispersant</li><li>UV protection</li></ul>	• Binder	<ul><li>Binder</li><li>Antioxidant</li></ul>
<b>8.4 %</b> CAGR	5.2 % CAGR	12.1 % CAGR	<b>6.1 %</b> CAGR	2.5 % CAGR	7.0 % CAGR	8.4 % CAGR	3.2 % CAGR

CAGR - Expected market growth (value) per CMD 2022

22

Sources: Report & Data, Market study report, biostimulant.com/agropages, IHS Markit, Transparency Market Research, Knowledge Sourcing Intelligence

## BioSolutions Lignin in lead batteries

Conventional vehicle	Micro-hybrid	Hybrid	Electric vehicle
$\checkmark$	$\checkmark$	$\checkmark$	$\checkmark$
Flooded battery as start battery	Absorbent Glass Mat (AGM) and Enhanced Flooded Battery (EFB) as start/stop battery	AGM and EFB as start/stop battery	Flooded battery for hotel function <sup>1)</sup>
Fuel for motion	Fuel for motion	Fuel/NiMH/lithium ion for motion	Lithium ion for motion

Borregaard

Automotive:

## BioSolutions Innovation strategy

### Priorities

- Specialisation and value growth
- High-value and advanced applications
- Unique and tailor-made solutions
- Increase value of Florida product portfolio

## Competitive edge

- Unique competence base
- Softwood raw material base and advanced technology
- Well documented sustainability profile
- Strong innovation portfolio





## BioSolutions Sustainability – a competitive edge offering new opportunities

Supplier of green alternatives to fossil-based products

World leader in sustainable lignin-based biopolymers and biovanillin

## Well-documented competitive edge in sustainability

- Life Cycle Assessments (LCA) and Environmental Product Declarations (EPD)
- GHG footprint benchmarks vs fossil-based alternatives
- Wood from certified forests



D	Environme	ntal Product	C 80.1
In a	eclaration eclaration	<sup>real Product</sup>	C epd-norge
		10.00	
NO.	Carles (	K C	
Borregaard	Conserve of the Andreas Section of Andreas Section		
The Markingson FPD Foundation	Angene Mader and Anderse The Service State Sections The Service Section Section Section Section Section Section Section Section Section Section Section Section Section Section Section Section Section Section Section Section Sectio	Product name Calcum Agnin Interpationer Jourd Name Barrageans As	
and the	innen daten (ke.d.). Kadarten (ke.d.). JADJ Kadarten (ke.d.). JADJ	- realized AS	



## BioSolutions Agriculture – suspension concentrates

- Suspension concentrates is the largest and fastest growing segment in liquid crop protection products
- Lignin-based biopolymers traditionally used in granulated products
- Customers' perception of the biopolymer colour prevented use in aqueous formulations despite performance similar to advanced fossil-based dispersants
- Borregaard biopolymer dispersant has 70% lower CO<sub>2</sub> footprint compared with fossil-based alternative

Sustainability offering new opportunities Borregaard's favorable climate footprint enabled new high-value business





## BioSolutions Agriculture – suspension concentrates and water dispersible granules

- Novel product range for crop protection
- High performance binders and dispersants for liquid and granulated formulations based on proprietary technology
- Superior performance in formulations with high electrolyte (salt) content
- Improved compatibility with fertilisers in liquid solutions
- Established business with strong pipeline

Sustainability offering new opportunities Green alternatives to fossil-based products





## BioSolutions Vegetable leather tanning

## Chrome used in leather tanning since 1800's

• Poor environmental profile

Leather tanning industry gradually changing to a greener technology

• Returning to vegetable tanning

Sustainability offering new opportunities Borregaard biopolymers part of the sustainable solution





## BioSolutions Textile industry - Pigments and inks

## Challenging sustainability profile

• Fossil-based dispersants widely used

Industry changing to new and environmentally friendly technologies and dispersants

- Focus on water reduction and green additives
- Growing trend towards digital textile printing

Sustainability offering new opportunities Borregaard high-quality dyestuff dispersants, a greener solution for the textile industry





## BioSolutions Lead batteries – energy storage systems

### Batteries play a crucial role in decarbonisation

- Electrification of the transportation sector
- Energy storage systems (ESS) for renewable energy
  - +200%<sup>1)</sup> growth in period 2020-2030

#### ESS – a growth opportunity for lead batteries

- Need for alternative technologies to Li-ion
- Lead batteries well suited for ESS
  - *High degree of safety, low cost, high recycling rate (99%)*
- Significant industry efforts to meet ESS requirements for energy density and life

Sustainability offering new opportunities Borregaard lignin-based expanders – key enabler for lead batteries in ESS





30\_

## BioSolutions LignoTech Florida



#### The venture

- Located at Rayonier Advanced Materials' (RYAM) Fernandina Beach softwood sulphite pulp mill
- Borregaard (55%) and RYAM (45%) ownership
- Borregaard's know-how and technology

#### Expansion project in two phases

- Phase one (2018) represents 100,000 mtds capacity, investment USD 110 mill.
- Phase two will give additional 50,000 mtds, investment estimated at USD 25 mill. in 2016

#### New plant officially opened 26 June 2018

- Investment completed on time and cost
- Production commenced in June 2018

#### Commercialisation

- Phase one ramped up to capacity after three years, according to plan
- Diversified product and application portfolio established

## BioSolutions Positive trend for Borregaard's wood-based vanillin

	Vanilla beans	Plant based vanillin			Oil based vanillin & ethyl vanillin		
	1	A starter of the star	A A				
Raw material	Beans	Ferulic acid from bran/straw	Eugenol from clove	Lignin from wood	Guaiacol from creosote/tar	Guaiacol (vanillin)	Guethol (ethyl vanillin)
Key selling points	Natural/ flavour profile	Plant based/natural raw material/sustainability /flavour profile				Pr	ice
Sales volume (mt) <sup>1)</sup>	≈2 400 <sup>2)</sup>	≈2 300			≈19 000	≈6 000	
Indicative price level USD/kg <sup>1)</sup>	≈150 - 200	≈250 30 - 100			10 -	- 15	
# of manufacturers <sup>1)</sup>	1 000+	4	5	1	3	3	4
Growth <sup>1)</sup>		≈5% ≈2-3%					

2) Cured vanilla pods contain around 1-2% vanillin, corresponding to around 25 – 50 mt on pure vanillin basis

## BioSolutions Biovanillin – well positioned for growth

## Strong demand growth for bio-based vanillin

- Consumer preferences
- Sustainability

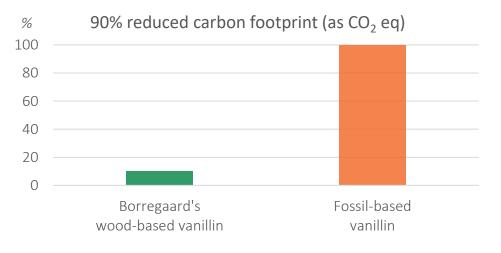
#### Competitive edge

- Global market leader in bio-based vanillin
- Advanced and attractive flavour profile
- >90% reduced carbon footprint vs fossil-based vanillin
- Certified spruce wood, sustainable forestry
- Cost competitive technology

### Outlook

- Capacity expansion well above the +20% target
- Continued gradual introduction
- Significant expansion of fossil-based capacity









#### Market position

• Strong positions in Europe and Asia within high-end niches

#### Production

• Sarpsborg, Norway with capacity of 160,000 metric tonne

Focused applications	Market growth <sup>1)</sup>		
• Ethers	≈4%		
• Acetate	0%		
Nitrocellulose	0%		
• Casings	3-4%		

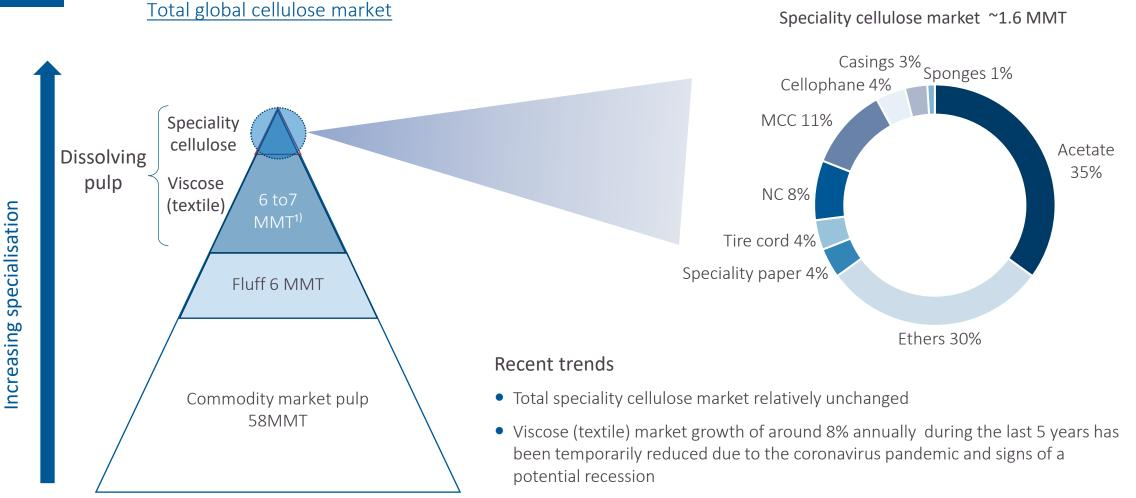


High quality speciality cellulose with strong niche positions



34

## **BioMaterials** The speciality cellulose market



Industry restructuring

1) Million metric tonnes

Source: Borregaard estimates, Celco market reports, RISI 2022

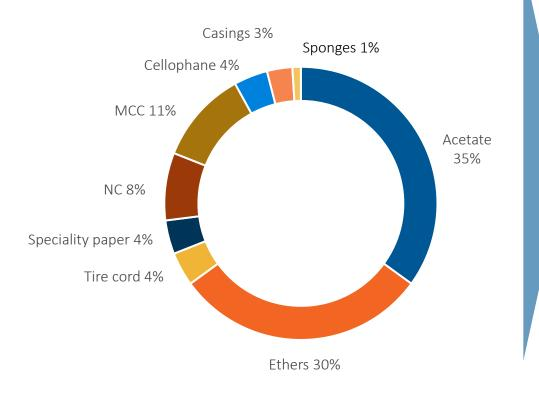
All figures in cellulose tonnes – wood pulp and cotton linter pulp/refined cotton. Dissolving pulp figures do not include fluff and (modified) paper pulp



Borregaard

## BioMaterials Speciality cellulose market

Speciality cellulose demand (1.6 million mt<sup>1)</sup>)



	Segments	Applications	Market size '000 mt (2022)	Annual growth 2021-2022
75	Acetate	Cigarette filters, plastics, LCD, yarn	550	0%
Highly specialised	Ethers <sup>2)</sup>	Construction, coatings, food, pharma, personal care	480	≈4%
	Speciality paper	Automotive filtration, bank notes	60	1-2%
	Tire cord	High-performance tire cords	60	3-4%
Other specialities	Nitrocellulose (NC)	Coatings, printing inks, nail varnish, energetic grades	125	0%
	Microcrystalline cellulose (MCC)	Food, pharma	180	3-4%
	Cellophane	Food packaging	55	0-1%
	Casings	Sausage casings	55	3-4%
	Sponges	Sponge cloths	20	1-2%



Source: Celco market reports, RISI and Borregaard estimates  $^{1)}\mbox{Metric tonne}$ 

<sup>2)</sup>Cellulose ether capacity excl. technical grade CMC

## BioMaterials The speciality cellulose industry

The speciality cellulose market is  $\approx 1.6$  million tonnes<sup>1)</sup>

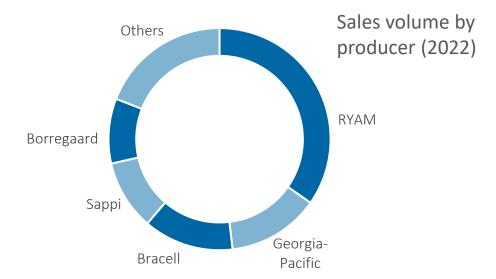
- Top 5 producers have ≈80% market share
- Kraft or sulphite pulping process
- Hardwood and softwood raw material
- Some cotton linter pulp (CLP) producers

Limited volumes from textile cellulose producers

- High barriers to entry
- Mainly targeting acetate, nitrocellulose and casings

Borregaard production capacity is ≈160,000 tonnes

- Softwood and sulphite process
- Strong market positions in high-end niches in Europe and Asia



#### Top 5 speciality producers by wood species and pulping process

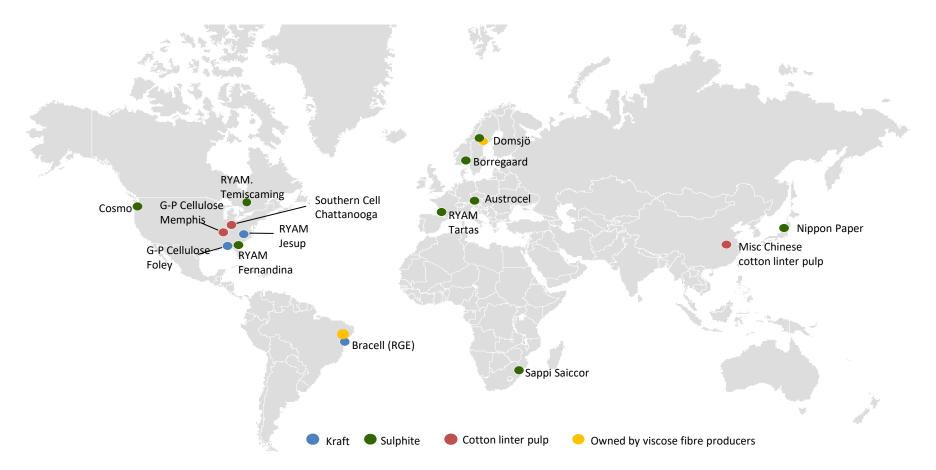
	Hardwood/ kraft	Softwood/ kraft	Hardwood/ sulphite	Softwood/ sulphite
RYAM	$\checkmark$	$\checkmark$		✓
Georgia-Pacific		√		
Bracell	√			
Sappi			√	
Borregaard				✓



37

# BioMaterials Speciality cellulose suppliers

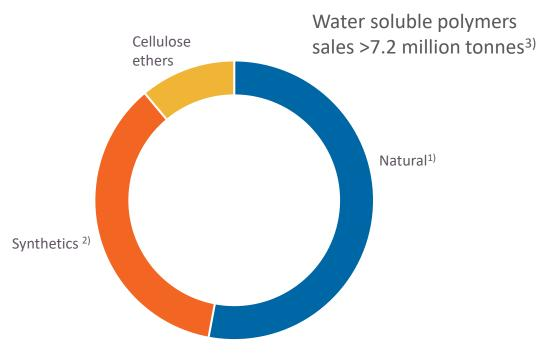
- 12 players supplying 1.6 million mt speciality cellulose
- Top players use textile and fluff markets as capacity filler
- Limited volumes from viscose pulp producers into speciality segments due to barriers to entry



Borregaard

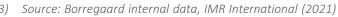
## BioMaterials Cellulose ethers – water soluble polymers with high barriers to entry

- The market for water soluble polymers consists of cellulose ethers, natural and synthetic products
- Cellulose ethers have no direct substitutes with comparable multi-functionality
- Mostly used as an additive to modify rheological properties of water-based formulations
- Reformulation and qualification require 1-5 years
- Cellulose ethers differentiated by a price premium based on function and application



2) Synthetic = Products created from petrochemicals

39





## BioMaterials Cellulose ethers – solid growth and attractive opportunities

## Current demand for cellulose for ethers is 480,000 tonnes

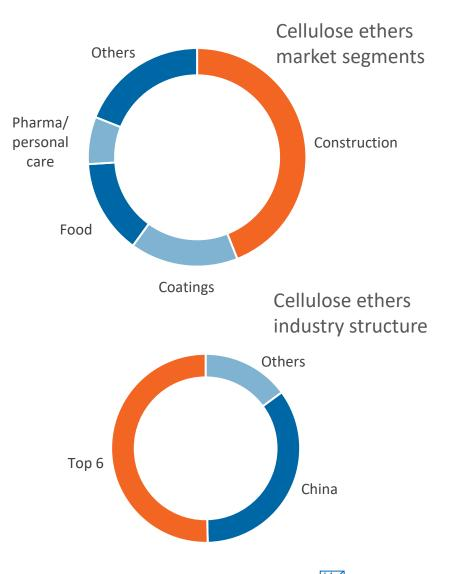
- Projected annual growth ≈4%
- Highest growth in segments requiring high viscosity pulp
- The alternative to wood pulp is cotton linters pulp (CLP) or CLP/fluff pulp blend
- A high degree of differentiation and tailored end products

### Requirement for sustainable raw materials increasingly important

- Speciality cellulose from wood has better sustainability profile than CLP
- Increasing demand for sustainability certification and reporting

## Top 6 cellulose ether producers represent ≈50 % of global capacity

- Ashland, Dow, IFF, Shin-Etsu, Lotte and Nouryon
- High concentration of producers in Europe and Asia
- New capacity commissioned or under construction in Europe, Asia and USA



## BioMaterials Borregaard well positioned for growth and further specialisation

#### Borregaard position

- A major and growing share of Borregaard's cellulose sold to cellulose ethers producers
- Complete portfolio of ether cellulose grades with a high degree of tailor-making
- Most regulated segments require GMO-free raw material which excludes CLP
- Industry leader in sustainability documentation and certification

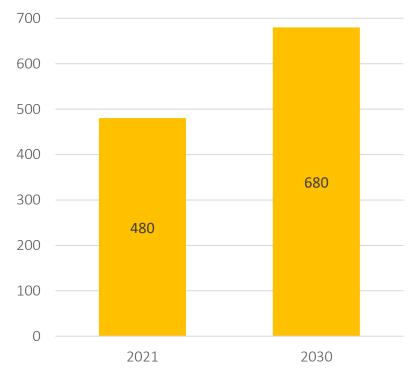
#### Borregaard ambition

- Grow with the cellulose ether market
- Continue to innovate and meet future needs of the cellulose ether industry

#### Borregaard will continue to support the cellulose ether industry

- Develop and debottleneck sustainable production processes further
- Phase out non-core speciality cellulose applications
- An increasing share of ether portfolio to regulated applications (food & pharma)

#### '000 tonnes



Projected growth for cellulose for ethers

## BioMaterials Ice Bear – continued growth and new applications

## Strategic initiative for high purity cellulose in all market segments

- Maintain existing market positions in cellulose acetate
- Enable further specialisation in all target segments

## Sustainability trends create opportunities for Ice Bear

- Stricter regulations and issues with fossil-based plastics
- Cellulose acetate plastics are derived from bio-based raw material
- All major cellulose acetate producers focus on non-filter tow end uses
- End products can be tailored for biodegradability
- Joint product development with key customers

## Ramp-up based on market demand and customer qualification

- Increasing sales to new speciality applications
- Further growth projected within several speciality applications





## BioMaterials Cellulose fibrils

#### Global leader in micro-/nanofibrils

• Competitors in pilot plant or captive use phase

Large scale plant with 1000 tonnes dry capacity

- Use cellulose as raw material
- Zero emissions

Embryonic but fast-growing market

Product is a network of micro and nano fibrils with large surface area


• 1 gram covers a tennis court

#### Key benefits

- Improve and control flow
- Create a barrier or a film

#### More than 30 application areas


• From pharma to concrete





## BioMaterials Cellulose fibrils – Exilva

- Microfibrillar cellulose (MFC) is cellulose fibers defibrillated into millions of tiny fibrils (100,000 times thinner than hair)
- Exilva is Borregaard's brand name for microfibrillar cellulose used in industrial applications
- Exilva is a sustainable biobased material with multifunctional properties
  - Improves flow, stability, flexibility and strength in industrial formulations and materials
  - Enables customers to develop new and improved products





## BioMaterials Cellulose fibrils – growing pipeline and customer base

## 119 regular customers

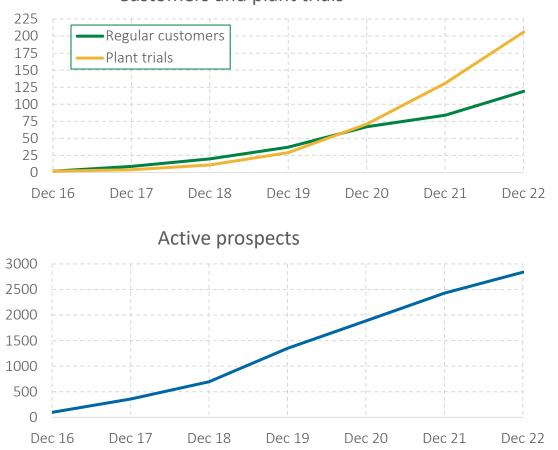
- Promising development within selected applications
  - Corrugated board
  - Coatings
  - Agrochemicals

### 206 potential customers in plant trial phase

• Increasing trend in plant trials

## 2838 active prospects<sup>1)</sup>

- Stable growth in number of active prospects
  - >400 new prospects sampled last 12 months

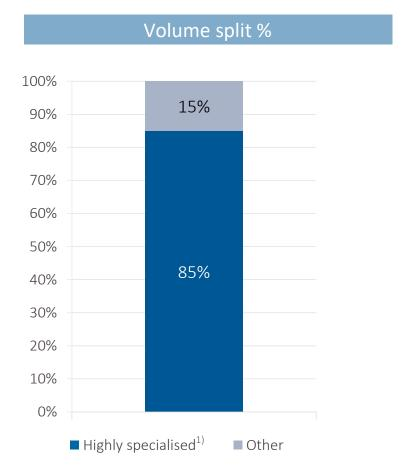


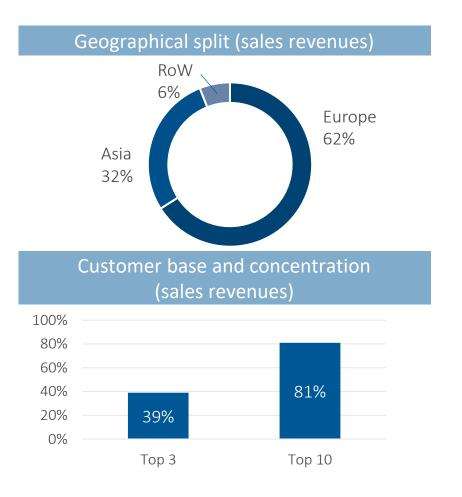
#### Customers and plant trials



## BioMaterials Sales distribution 2022

Borregaard is positioned in high-end segments in Europe and Asia, with strong and long-lasting customer relationships





Source: Borregaard estimates 1) Acetate, ether and tire cord grades

46



# **Fine Chemicals**

## Fine chemical intermediates

#### Market position

• Leading producer of intermediates for contrast agents

#### Production

• Sarpsborg, Norway

#### Products

- C3 aminodiols
- Intermediates for pharmaceutical products

#### Applications

- Contrast agents for medical imaging
- Medicines

## Market growth<sup>1)</sup>

• 5-7%





## Bioethanol

#### Market position

• Leading producer of second-generation bioethanol

#### Production

• Sarpsborg, Norway

#### Products

• Pure and denatured bioethanol

#### Applications

• Biofuel, disinfectant, pharmaceutical industry, home and personal care products, paint/varnish, car care


#### Capacity

• 20 million liters

47

# Fine Chemicals Sustainability

## Favourable climate footprint



2<sup>nd</sup> generation bioethanol vs petroleum-based fuel

• Increased demand in different countries due to incentives





1) GHG emissions "cradle to grave", third party analysis based on ISO 14044/48

## Financials Financial objectives and dividend policy

#### Financial objectives

- ROCE<sup>2)</sup> >15% pre-tax over a business cycle
- IRR >15% pre-tax for expansion capex
- Average net working capital at 20% of operating revenues
- Replacement capex at depreciation level
- Maintain key financial ratios corresponding to an investment grade rated company
  - Leverage ratio<sup>1)</sup> targeted between 1.0 and 2.25 over time
  - First-time issuer rating of A-/Stable from Scope ratings in March 2023

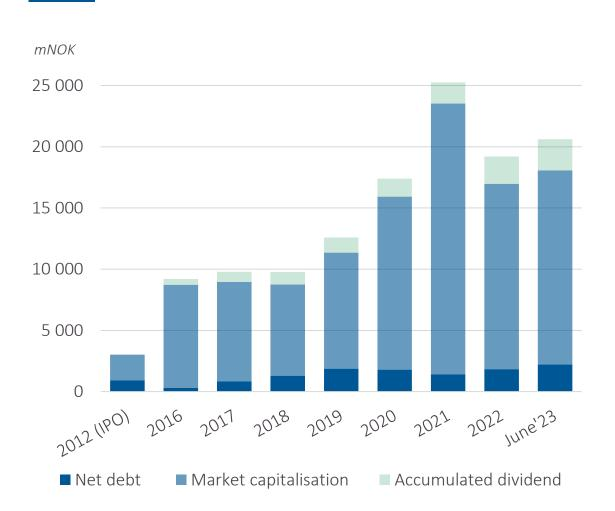
### Borregaard's dividend policy

- To pay regular and progressive dividends reflecting Borregaard's expected long term earnings, free cash flows and expansion capex
- Annual dividend is targeted between 30% and 50% of net profit for the preceding fiscal year





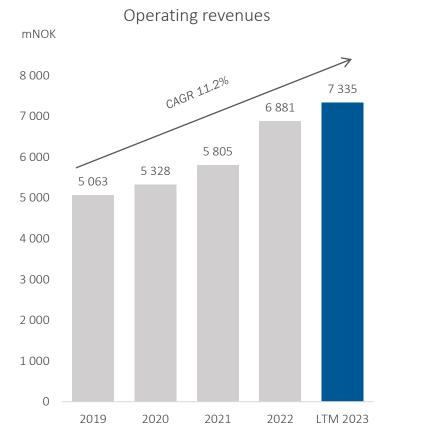
## Financials Value creation since IPO



	CAGR
Share price, including reinvestment of dividend	24.3%
Enterprise value = market cap + net debt	18.2%



## Financials Key figures 2019 – 2023 (LTM)<sup>1</sup>



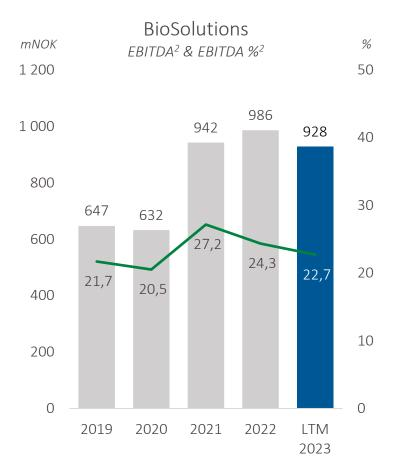


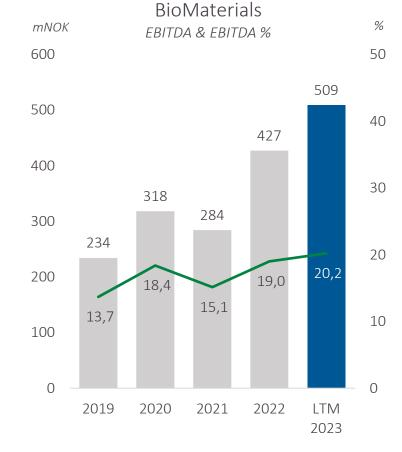


Last twelve months as per June 2023
 Alternative performance measures – see Appendix
 Earnings per share



## Financials Key segment figures 2019 – 2023 (LTM)<sup>1</sup>



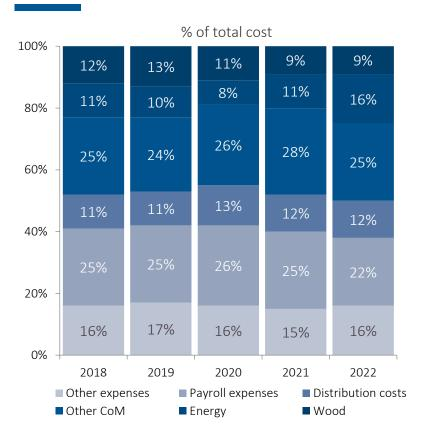




Borregaard

Last twelve months as per June 2023
 Alternative performance measures - see Appendix

## Financials Key cost items 2018-2022



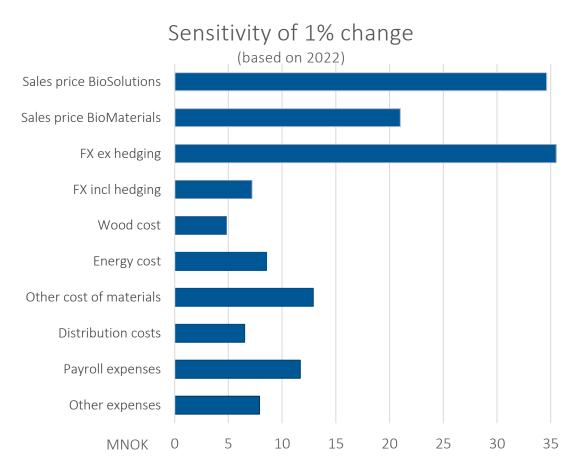
- Total costs in 2022 were 5.2 billion NOK
- 7.8% CAGR from 2018 to 2022
- Main cost components' share of total costs relatively stable over time

Ð

Mood	<ul> <li>75%-85% sourced from Norway, the rest mainly from Sweden</li> <li>Annual price and volume contracts, mid-year adjustments occur</li> <li>Includes inbound logistics, ~30% of wood cost</li> </ul>
Energy	<ul> <li>Energy consumption: Heat energy 2/3, electricity 1/3</li> <li>Heat energy: Base load mainly covered by renewable energy sources, peak-load mainly covered by LNG, light oil and spot electricity. LNG for lignin drying.</li> <li>Electricity: Long term contracts to 2029 &amp; 2033 for substantial part of needed volume</li> </ul>
Other CoM	<ul> <li>Chemicals<sup>1)</sup> and other raw materials like lignin raw material</li> <li>Internal production of caustic soda</li> <li>Contract manufacturing of petrochemical-based vanillin</li> <li>Change in inventories</li> </ul>
Distribution costs	<ul> <li>Most products sold delivered customer</li> <li>Logistical optimisation important, especially for Biopolymers</li> </ul>
Payroll expenses	<ul> <li>Continuous productivity improvement, including de-manning and cost reduction activities</li> </ul>
Other expenses	<ul> <li>Repair and maintenance, external services, rental/leasing and other operating expenses</li> </ul>

## Financials Sensitivity on EBITDA<sup>1)</sup>

- Global presence, diversified product portfolio and GDPdriven demand reduce market risk
- Oil price affects demand and competition in certain markets, but main effect historically has been on NOK FX rate
- Significant FX exposure, softened by FX hedging<sup>2)</sup> in the medium term
- No major single component in other cost of materials
- Distribution costs: Most products sold "delivered customer"
- Other expenses are repair and maintenance, external services, rental/leasing etc.



#### 1) Alternative performance measure – see appendix

- 2) Hedging based on expected net cash flow (EBITDA)
- Base hedge 75%/50% on a rolling basis for 6/9 months for major currencies

- Extended hedge - 75%/50% of the next 24/36 months if USD and EUR are above predefined levels

## Financials Resilient specialisation strategy in the face of a potential recession

## Specialised products less exposed to cyclicality

Reduced exposure to cyclical markets over time

- Sales to concrete admixtures reduced by >50%
- Fully specialised cellulose business

A recession will affect demand in general

## Diversified market strategy

- 800 products to numerous applications
- Global presence
- Takes risk out of integrated operations





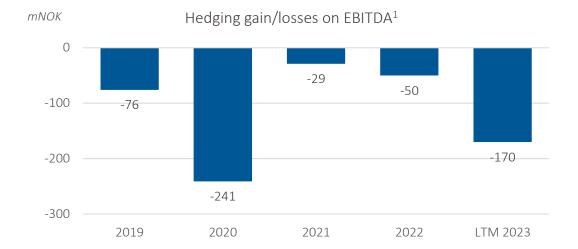
## Financials FX impact and policy

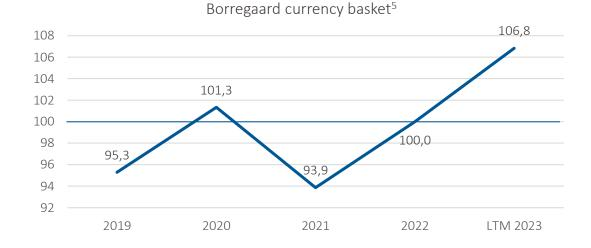
#### Currency hedging strategy

- Purpose is to delay effects of currency fluctuations and secure competitiveness
- Hedging based on expected net cash flow (EBITDA<sup>2</sup>)<sup>3</sup>
- Base hedge 75%/50% on a rolling basis for 6/9 months for major currencies
- Extended hedge 75%/50% of the next 24/36 months if USD and EUR are above defined levels
  - EUR; gradually increased at effective rates from 9.25 to 9.75
  - USD; gradually increased at effective rates from 8.00 to 8.50
- Contracts<sup>4</sup> 100% hedged
- Balance sheet exposure hedged 100%
- Net investments in subsidiaries hedged up to 90% of book value in major currencies

#### FX exposure

- Borregaard's revenues are primarily in USD or EUR, while costs are primarily in NOK
- Net FX exposure in 2022 USD: 53% (approximately 197 mUSD)
- EUR: 42% (approximately 147 mEUR)
- Other: 5% (GBP, BRL, JPY, SEK)





Borrega

1 Last twelve months as per June 2023

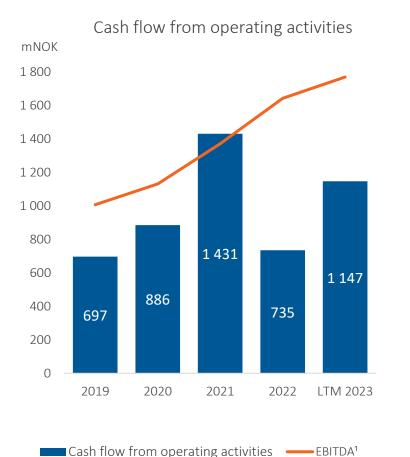
2 Alternative performance measures - see Appendix

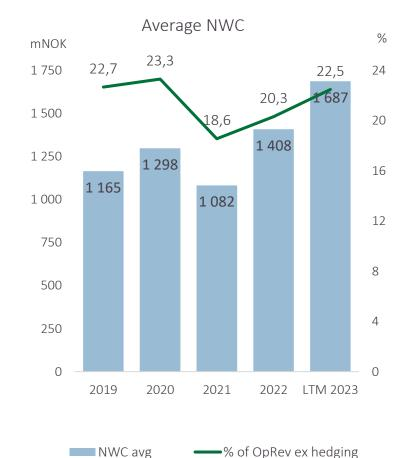
- 3 Net cash flow hedging mainly in the Norwegian company
- 4 Strict definitions for contracts applied for 100% hedging (mutually binding agreement in which price, currency, volume and time are defined)

5 Currency basket based on Borregaard's net exposure in 2022 (=100)

#### 56

## **Financials** Cash flow, NWC and investments 2019 – 2023 (LTM)<sup>1</sup>





NWC avg



Replacement Expansion — Depr. ex IFRS16

1 Last twelve months as per June 2023 2 Alternative performance measures - see Appendix

# *Financials* **Continuous reduction of emissions and effluents**

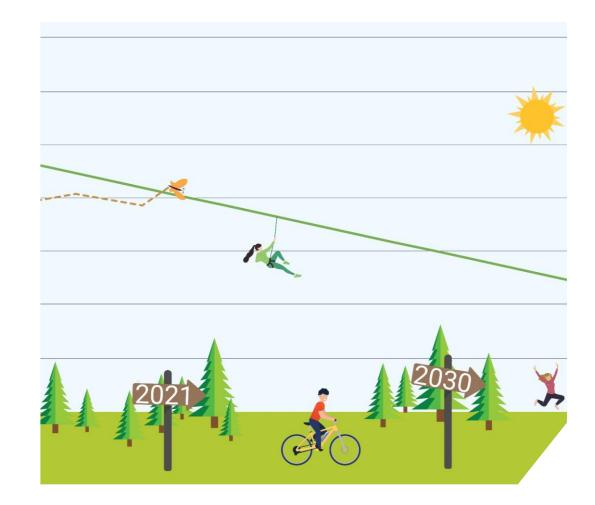
## 2030 environmental targets

- 42% reduction in CO<sub>2</sub> emissions from 2020
  - Electrification, energy conservation, innovative heat recovery
- 30-50% reduction in effluents to water (COD) from 2020
  - Process improvements and wastewater incineration technology

## Financial consequences and strategic considerations

- Preliminary investment estimate 650-850 mNOK for 2023 to 2025
  - First investment of 230 mNOK announced Q4-22
- Supporting specialisation and value growth investments
- Increased flexibility between energy sources
- Improved environmental footprint
- Increased barriers to entry and strengthened competitive position

## Sustainability offering new opportunities Environmental investments will improve competitive position





# **Environmental investment of 230 mNOK at the biorefinery in Norway**

## Improved environmental footprint

- Removing absolute dependency on LNG
- 30,000 tonnes annual reduction of CO<sub>2</sub> emissions
- Part of investment plan announced at CMD

## Increased energy flexibility and efficiency

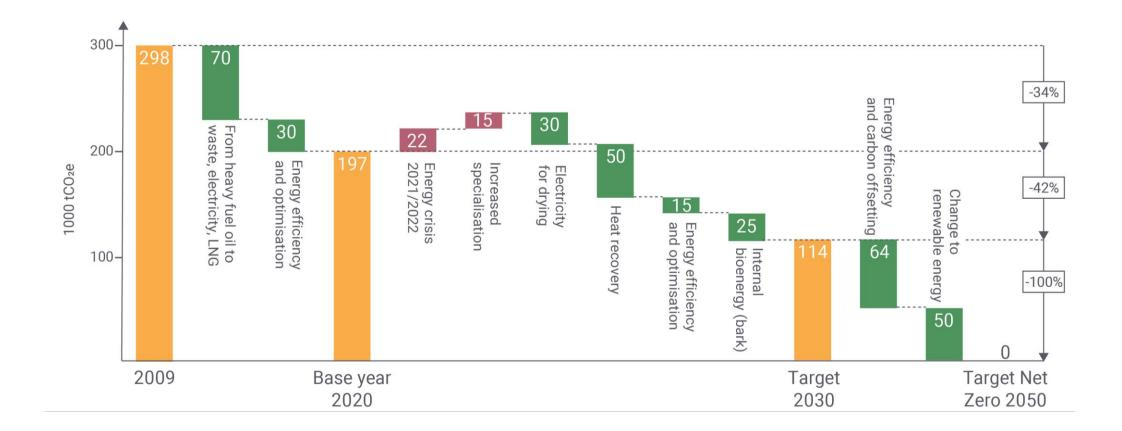
- Significant cost reduction potential
- Introducing more options to switch between alternative energy sources
- Improved energy efficiency

## Completion in H1-24





## Financials Borregaards transition plan to cut scope 1 and 2 GHG emissions





## Financials Significant potential for further specialisation and value growth

- Continuous specialisation and product mix improvements
- Innovation portfolio and sustainability offering new opportunities
- Exploit full potential of previously completed expansion investments
- Additional expansion opportunities at the Sarpsborg biorefinery
  - Further specialisation of lignin-based biopolymers
  - Increased flexibility in the integrated production
  - Volume expansion through debottlenecking for speciality cellulose, lignin-based biopolymers and bioethanol
  - Preliminary investment estimate 650-900 mNOK for 2023 to 2025, mainly medium size projects
    - Three investments totalling 295 mNOK announced so far
- Further development of the Sarpsborg site is a low-risk investment and raises barriers to entry





## Financials Specialisation investment in BioSolutions

## 70 mNOK expansion investment in lignin-based biopolymers

- Debottlenecking of existing facilities at the Sarpsborg biorefinery
- Volume expansion for highly specialised products
- Low-risk investment with known technology to Borregaard
- Reduction in CO<sub>2</sub> emissions<sup>1)</sup>

## New capacity will gradually be phased into attractive niche markets

• Completion in H1-24

## Targeted application areas

- Batteries<sup>2)</sup>
- Oilfield chemicals, agrochemicals, pigments and dyes



<sup>1</sup> Scope 1 emissions

<sup>2</sup> For more information on Borregaard's product portfolio of high-performing battery additives: https://www.borregaard.com/markets/batteries/



## Financials Specialisation investment in BioSolutions

### 100 mNOK expansion investment

- 1,000 mtds<sup>1</sup>/year demonstration plant at Sarpsborg biorefinery
- Completion mid-2025, gradual start-up from H2-24

# New green technology platform for high-end applications

- Next generation lignin-based biopolymers
- Granulation<sup>2</sup> of existing and new products

### Targeted application areas

- Home care applications like detergents, laundry and cosmetics
- Industrial cleaners and water treatment
- Agriculture





<sup>1</sup> Metric tonnes dry solid
 <sup>2</sup> Granulation is a method of making free-flowing granules from liquids

# Financials Investment forecast 2022-2025

### Replacement investments

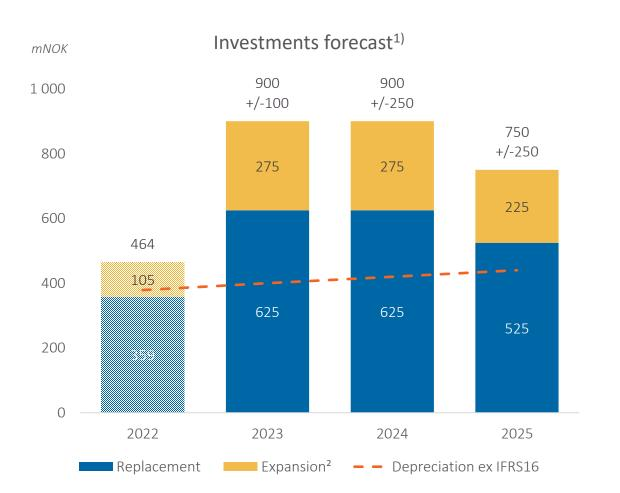
- Targeted CO<sub>2</sub> and COD reductions explain above target level investments
- Supporting specialisation and value growth investments

#### Expansion investments

64

- Further specialisation, increased flexibility and debottlenecking at the Sarpsborg site
- Increased ownership in Alginor (2023)

New projects may lead to additional investments





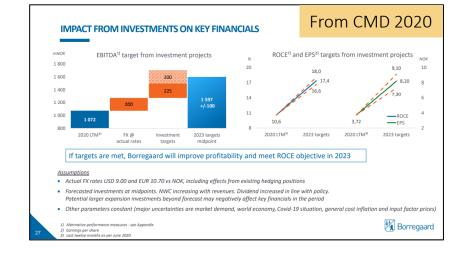
## Financials Impact from expansion investments on track

## Runrate LTM<sup>1)</sup>

- Significant improvement from lignin upgrade in Norway
- Biovanillin, Ice Bear and Fine Chemicals slightly ahead of targets
- Improvement in Florida and cellulose fibrils, but still below targets
- Weaker FX rates

EBITDA<sup>2)</sup> impact on track in total

Significant additional potential from these investments



mNOK	2023 targets	Runrate LTM <sup>1)</sup>	
Investments	225-425	≈175	
FX	200	75	
EBITDA impact	425-625	≈250	
Actual EBITDA	1,072	1,499	
FX rates	USD 9.00, EUR 10.70	USD 8.94, EUR 10.06	

#### 1) Last twelve months as per June 2022

2) Alternative performance measures - see Appendix

3) The contribution from the investments has been impacted by changes in demand and supply, Covid-19, the war in Ukraine, general cost inflation and input factor prices. Such effects are difficult to single out and have therefore not been eliminated in the estimate. However, the runrate is solely based on products affected by the investments.



## Financials Increasing EPS, progressive dividends and solid financial position



## Increasing EPS and dividend

- 12.5% average annual growth in EPS from 2012
- Dividend
  - Target: Regular and progressive dividends, between 30% and 50% of net profit
  - Extraordinary dividend for 2016 and 2021

### Solid capital structure

- Leverage ratio<sup>1)</sup> 1.12 and equity ratio<sup>1)</sup> 55% (Q4-22)
  - Maintain key financial ratios corresponding to an investment grade rated company
  - Leverage ratio target: Between 1.0 and 2.25
- Substantial undrawn credit facilities

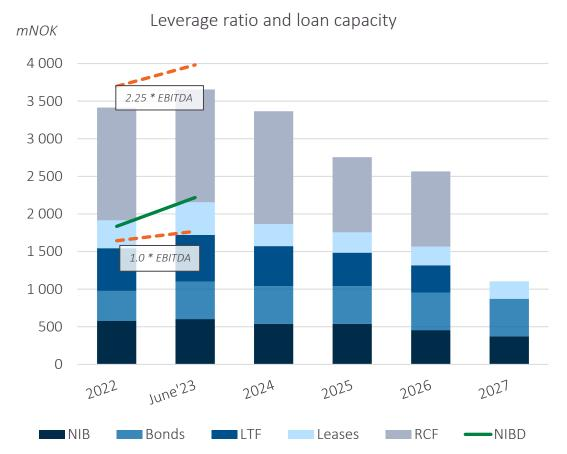
## Financials Capital structure – credit facilities and maturities

## Long term credit facilities

- Revolving credit facilities (RCF) in July 2020, maturity 2025 and 2027, margin linked to sustainability targets
- 60 mUSD term loan for LignoTech Florida (LTF), maturity 2027
- 500 mNOK 5-year green bonds, maturity 2028 (issued June 2023)
- Nordic Investment Bank (NIB) loans;
   40 mEUR maturity 2024, 50 mUSD maturity 2032

### Short term credit facilities

- 225 mNOK overdraft facilities
- 15 mUSD overdraft facility in LignoTech Florida
- 300 mNOK commercial paper (maturity October 2023)



67

## Management Highly experienced and proven management team



CEO

Per A. Sørlie

- CEO since 1999
- Member of management team since 1990
  - 33 years with Borregaard









## **Tom Erik Foss-Jacobsen**

**Per Bjarne Lyngstad** 

• CFO

• 25 years in current position

• 35 years with Borregaard

- EVP BioSolutions
- In current position from May 2019
  - 24 years with Borregaard

**Gisle Løhre Johansen** 

• EVP Speciality Cellulose and Fine Chemicals

• In current position from May 2019

• 32 years with Borregaard

Ole Gunnar Jakobsen

• Plant Director - Sarpsborg Site

• 15 years in current position • **28 years** with Borregaard



#### **Liv Longva**

- SVP Strategic Sourcing
- In current position from June 2020
  - 15 years with Borregaard



- SVP R&D and Business development
- In current position from May 2019
  - 30 years with Borregaard

#### **Dag Arthur Aasbø**

- SVP Organisation and Public Affairs
  - 15 years in current position
  - **30 years** with Borregaard



- General Counsel
- 10 years in current position
- 10 years with Borregaard









# Appendix – alternative performance measures

In the discussion of the reported operating results, financial position and cash flows, Borregaard refers to certain measures which are not defined by generally accepted accounting principles (GAAP) such as IFRS. Borregaard management makes regular use of these alternative performance measures and is of the opinion that this information, along with comparable GAAP measures, is useful to investors who wish to evaluate the company's operating performance, ability to repay debt and capability to pursue new business opportunities. Such alternative performance measures should not be viewed in isolation or as an alternative to the equivalent GAAP measure.

- *EBITDA:* Operating profit before depreciation, amortisation and other income and expenses.
- EBITDA margin: EBITDA divided by operating revenues.
- Equity ratio: Equity (including non-controlling interests) divided by equity and liabilities.
- *Expansion investments:* Investments made in order to expand production capacity, produce new products or to improve the performance of existing products. Such investments include business acquisitions, pilot plants, capitalised R&D costs and new distribution set-ups.
- Other income and expenses: Non-recurring items or items related to other periods or to a discontinued business or activity. These items are not viewed as reliable indicators of future earnings based on the business areas' normal operations. These items will be included in the Group's operating profit.
- Leverage ratio: Net interest-bearing debt divided by last twelve months' EBITDA.
- Net interest-bearing debt (NIBD): Interest-bearing liabilities minus interest-bearing assets.
- Return on capital employed (ROCE): Last twelve months' capital contribution (operating profit before amortisation and other income and expenses) divided by average capital employed based on the ending balance of the last five quarters. Capital employed is defined as the total of net working capital, intangible assets, property, plant and equipment, right-of-use assets and investment in joint venture minus net pension liabilities.